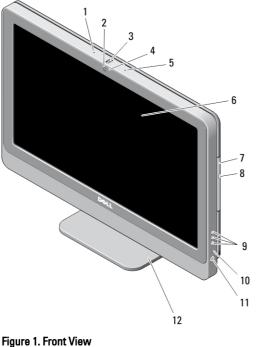
# Dell OptiPlex 9020 AlO Setup And Features Information

#### **About Warnings**

MARNING: A WARNING indicates a potential for property damage, personal injury, or death.

0088NXA00

## **Front View**



- - 1. microphone (left)
  - 2. camera (optional)



 camera tilt wheel (touch screen) / camera slide bar (non-touch screen)

> Regulatory Model: W04C Regulatory Type: W04C002 2013 – 02

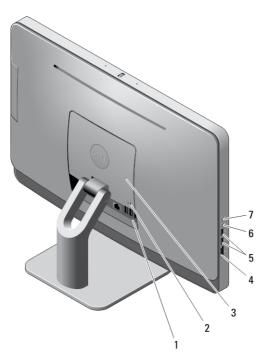
- 4. camera LED
- 5. microphone (right)



The location of microphone varies in the non-touch version.

- 6. display
- 7. optical drive (optional)

### **Back View**



#### Figure 2. Back View

- 1. back panel connectors
- 2. security cable slot
- 3. VESA cover
- 4. memory card reader

- 8. optical drive eject button
- 9. On-Screen Display (OSD) buttons (3)
- 10. hard-drive activity light

5. USB 3.0 connectors (2)

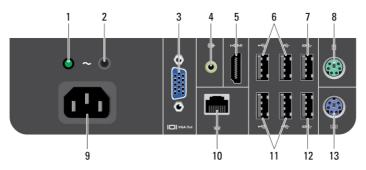
6. microphone connector

7. headphone connector

- 11. power button
- 12. stand

2

### **Back Panel View**



#### Figure 3. Back Panel View

- 1. power-supply diagnostic light
- 2. power-supply diagnostic button
- 3. VGA-out connector
- 4. line-out connector
- 5. HDMI-out connector
- 6. USB 2.0 connectors (2)
- 7. USB 3.0 connector

- 8. mouse connector
- 9. power connector
- 10. network connector
- 11. USB 2.0 connectors (2)
- 12. USB 3.0 connector
- 13. keyboard connector

### **Quick Setup**



WARNING: Before you begin any of the procedures in this section, read the safety information that shipped with your computer. For additional best practices information, see www.dell.com/regulatory\_compliance



NOTE: Some devices may not be included if you did not order.

1. Connect the keyboard or mouse.



Figure 4. USB Connection

2. Connect the network cable (optional).



Figure 5. Network Connection

3. Connect the power cable(s).



Figure 6. Connecting Power

4. Press the power button on the computer.



Figure 7. Turning On Power

### **Specifications**



**NOTE:** Offerings may vary by region. The following specifications are only those required by law to ship with your computer. For more information regarding the configuration of your computer, click **Start**  $\rightarrow$  **Help and Support** and select the option to view information about your computer.

Power		
Coin-cell battery	3 V CR2032 lithium coin-cell	
Power Supply Unit (PSU):		
Voltage	100 VAC to 240 VAC	
Wattage	200 W	
Maximum heat dissipation	4774 BTU/hr	

NOTE: Heat dissipation is calculated by using the power supply wattage rating.

Physical		
	with stand	without stand
Width	574.00 mm (22.60 inches)	574.00 mm (22.60 inches)
Height	441.86 mm (17.40 inches)	385.80 mm (15.19 inches)
Depth:		
non-touch	174.40 mm (6.86 inches)	70.50 mm (2.76 inches)
touch	174.40 mm (6.86 inches)	72.80 mm (2.87 inches)
Weight:		
non-touch	10.25 kg to 10.91 kg (22.58 lb to 24.03 lb)	8.10 kg to 8.76 kg (17.86 lb to 19.32 lb)
touch	11.34 kg to 11.99 kg (24.97 lb to 26.42 lb)	9.19 kg to 9.84 kg (20.26 lb to 21.71 lb)

**Operating Temperature** 

Ø

5 °C to 35 °C (41 °F to 95 °F)

# Information para NOM (únicamente para México)

The following information is provided on the device described in this document in compliance with the requirements of the official Mexican standards (NOM).

Voltaje de alimentación	100–240 VAC
Frecuencia	50–60 Hz

#### 2,9 A

#### **Finding More Information and Resources**

See the safety and regulatory documents that shipped with your computer and the regulatory compliance website at **www.dell.com/regulatory\_compliance** for more information on:

- Safety best practices
- Regulatory certification
- Ergonomics

See www.dell.com for additional information on:

- Warranty
- Terms and Conditions (U.S. only)
- End User License Agreement

Additional information on your product is available at www.dell.com/support/manuals.

#### © 2013 Dell Inc.

Trademarks used in this text: Dell<sup>™</sup>, the DELL logo, Dell Precision<sup>™</sup>, Precision ON<sup>™</sup>, ExpressCharge<sup>™</sup>, Latitude<sup>™</sup>, Latitude ON<sup>™</sup>, OptiPlex<sup>™</sup>, Vostro<sup>™</sup>, and Wi-Fi Catcher<sup>™</sup> are trademarks of Dell Inc. Intel<sup>®</sup>, Pentium<sup>®</sup>, Xeon<sup>®</sup>, Core<sup>™</sup>, Atom<sup>™</sup>, Centrino<sup>®</sup>, and Celeron<sup>®</sup> are registered trademarks or trademarks of Intel Corporation in the U.S. and other countries. AMD<sup>®</sup> is a registered trademark and AMD Opteron<sup>™</sup>, AMD Phenom<sup>™</sup>, AMD Sempron<sup>™</sup>, AMD Athlon<sup>™</sup>, ATI Radeon<sup>™</sup>, and ATI FirePro<sup>™</sup> are trademarks of Advanced Micro Devices, Inc. Microsoft<sup>®</sup>, Windows<sup>®</sup>, MS-DOS<sup>®</sup>, Windows Vista<sup>®</sup>, the Windows Vista start button, and Office Outlook<sup>®</sup> are either trademarks or registered trademarks of Microsoft Corporation in the United States and/or other countries. Blu-ray Disc<sup>™</sup> is a trademark owned by the Blu-ray Disc Association (BDA) and licensed for use on discs and players. The Bluetooth<sup>®</sup> word mark is a registered trademark and owned by the Bluetooth<sup>®</sup> SIG, Inc. and any use of such mark by Dell Inc. is under license. Wi-Fi<sup>®</sup> is a registered trademark of Wireless Ethernet Compatibility Alliance, Inc.

6